

Health & Education Panel Al Passarella, Research Director Neha Trivedi, Health Policy Director



ADVOCATES FOR CHILDREN & YOUTH

- Is an independent, state-wide, child advocacy organization seeking to create a better life for each of Maryland's children through policy, practice, and advocacy.
- We work across four issue areas: Education, child welfare, juvenile justice and health.
 In addition, all our work looks through a racial equity and economic sustainability lens.

Our health priorities include:

- Evaluating children and families' access to health coverage under the State's new eligibility and enrollment system.
- Monitoring network adequacy for primary and pediatric specialty services including pediatric dental care.
- Monitoring enrollment and access to health services for former foster youth who are now eligible for Medicaid to age 26.
- Identifying appropriate integrative care models, such as health homes, to improve the health status
 of vulnerable children and youth.
- Collaborating across silos to address social determinants of public health.


NATIONAL KIDS COUNT PROJECT



KIDS COUNT *Data Book*/Publications

Mobile Site/
Social Media
mobile.kidscount.org









KIDS COUNT DATA CENTER INDICATORS



Economic Well-Being



Education



Health





Trends in Health



Low-birthweight babies

2012

8.8%

6,417 BABIES

IMPROVED

2005 9.1%

Children without health insurance

2012

4%

51,000 CHILDREN

IMPROVED

2008 5%

Child and teen deaths per 100,000

2010

24

342 DEATHS

IMPROVED

2005 30

Teens who abuse alcohol or drugs

2011-12

6%

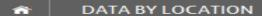
26,000 TEENS

IMPROVED

2005-06 7%

KIDS COUNT data center

A PROJECT OF THE ANNIE E. CASEY FOUNDATION



DATA BY TOPIC

PUBLICATIONS

UPDATES

Help

About

Contact

A project of the Annie E. Casey Foundation, KIDS COUNT is the premiere source for data on child and family well-being in the United States. Access hundreds of indicators, download data and create reports and graphics on the KIDS COUNT Data Center that support smart decisions about children and families.

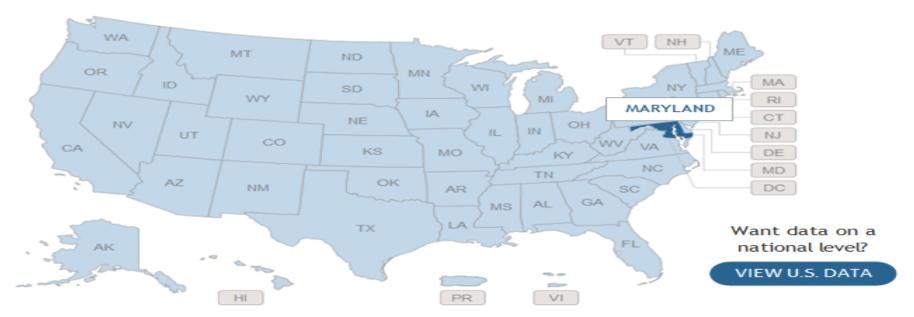
SEARCH



Enter any location, topic and/or keywords here

SEARCH DATA CENTER

CHOOSE A STATE



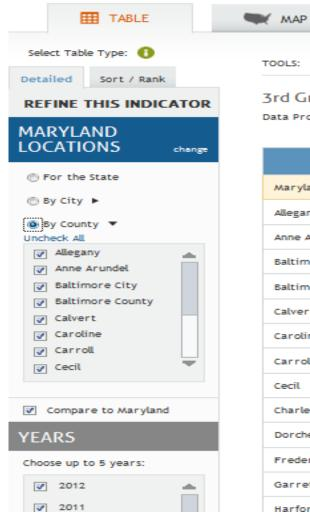






3RD GRADERS BELOW PROFICIENCY - MSA

n change indicator



TOOLS: Raw Data | Definition & Sources

3rd Graders Below Proficiency - MSA

LINE GRAPH

Data Provided by: Advocates for Children and Youth

Location	Data Type	2008	2009	2010	2011	2012
Maryland	Percent	17.2%	15.4%	15.0%	14.3%	13.6%
Allegany	Percent	19.0%	16.2%	12.9%	12.7%	11.1%
Anne Arundel	Percent	11.6%	10.6%	10.0%	9.0%	8.3%
Baltimore City	Percent	27.4%	22.7%	23.5%	28.6%	30.5%
Baltimore County	Percent	15.9%	13.4%	13.0%	11.6%	10.2%
Calvert	Percent	9.9%	7.7%	9.5%	7.9%	6.6%
Caroline	Percent	13.6%	15.8%	11.5%	16.6%	24.3%
Carroll	Percent	8.3%	9.5%	9.3%	10.0%	8.0%
Cecil	Percent	16.7%	18.6%	16.3%	13.9%	11.9%
Charles	Percent	19.5%	19.0%	16.9%	18.0%	16.3%
Dorchester	Percent	27.7%	30.6%	31.8%	24.7%	23.9%
Frederick	Percent	12.5%	10.7%	10.3%	9.1%	8.3%
Garrett	Percent	15.2%	17.6%	15.2%	13.5%	15.4%
Harford	Percent	12.1%	12.8%	13.6%	24.5%	10.8%

BAR GRAPH



3rd Graders Below Proficiency - MSA Data Provided by: Advocates for Children and Youth

3rd Graders Below Proficiency - MSA

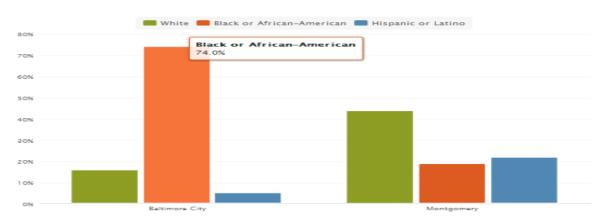
Data Provided by: Advocates for Children and Youth



Child Population By Race

Race/Ethnicity: 3 selected | Data Type: Percent

Data Provided by: Advocates for Children and Youth





Print

+ Share

SELECTED KIDS COUNT INDICATORS FOR BALTIMORE, MARYLAND

Compare to Maryland

Jump to Specific Indicator: Children in low-income households with a high housing cost burden ▼

New Report >

Children In Low-income Households With A High Housing Cost Burden (Number & Percent)

Location	Data Type	2008	2009	2010	2011	2012
Maryland	Number	257,000	279,000	297,000	299,000	301,000
	Percent	76%	77%	75%	75%	74%
Baltimore	Number	S	S	S	56,000	51,000
	Percent	S	S	S	70%	63%

Modify Tables: Most Recent Year

All Available Years: Raw Data (Baltimore)

Explore Data >

DEFINITIONS & SOURCES

EXPAND

Children Below 150 Percent Poverty (Number & Percent)

Location	Data Type	2008	2009	2010	2011	2012
Maryland	Number	231,000	251,000	276,000	282,000	293,000
	Percent	17%	19%	21%	21%	22%
Baltimore	Number	60,000	61,000	65,000	65,000	67,000
	Percent	40%	44%	50%	50%	51%

Modify Tables: Most Recent Year

All Available Years: Raw Data (Baltimore)

Explore Data >

DEFINITIONS & SOURCES

EXPAND







Al Passarella Research Director apassarella@acy.org



8 Market Place, Suite 500 Baltimore, Maryland 21202 410-547-9200

www.acy.org

Neha Trivedi Health Policy Director ntrivedi@acy.org

